TASK 44

compare and contrast the photographs

Day 1

Study the two photographs. In 1.5 minutes be ready to compare and contrast the

photographs:

• give a brief description of the photos (action, location)

·say what the pictures have in common

·say in what way the pictures are different

·say which of the ways of reading a book presented in the pictures you'd prefer ·explain why



1:27



You will speak for not more than 2 minutes (12–15 sentences). You have to talk continuously.

- give a brief description of the photos (action, location)
- ·say what the pictures have in common
- ·say in what way the pictures are different
- ·say which of the ways of reading a book presented in the pictures you'd prefer ·explain why



1:59

Study the two photographs. In 1.5 minutes be ready to compare and contrast the

photographs:

•give a brief description of the photos (action, location)

·say what the pictures have in common

·say in what way the pictures are different


·say which of the ways of spending free time presented in the pictures you'd prefer ·explain why

1:28



You will speak for not more than 2 minutes (12–15 sentences). You have to talk continuously.

- give a brief description of the photos (action, location)
- ·say what the pictures have in common
- ·say in what way the pictures are different
- ·say which of the ways of spending free time presented in the pictures you'd prefer ·explain why



1:59

Study the two photographs. In 1.5 minutes be ready to compare and contrast the

photographs:

•give a brief description of the photos (action, location) •say what the pictures have in common

·say in what way the pictures are different

say which of the ways of spending weekend presented in the pictures you'd prefer

·explain why




You will speak for not more than 2 minutes (12–15 sentences).

You have to talk continuously.

•give a brief description of the photos (action, location) •say what the pictures have in common •say in what way the pictures are different

say which of the ways of spending weekend presented in the pictures you'd prefer explain why





Study the two photographs. In 1.5 minutes be ready to compare and contrast the

photographs:

•give a brief description of the photos (action, location) •say what the pictures have in common

·say in what way the pictures are different

·say which of **the places** presented in the pictures you'd prefer to **live in**

·explain why






You will speak for not more than 2 minutes (12–15 sentences).

You have to talk continuously.

·give a brief description of the photos (action, location) ·say what the pictures have in common ·say in what way the pictures are different ·say which of the places presented in the pictures you'd prefer to live in ·explain why



1:59

Study the two photographs. In 1.5 minutes be ready to compare and contrast the photographs:

·give a brief description of photos (action, the location) ·say what the pictures have in common ·say in what way the pictures are different ·say which of the kinds of **food** presented in the pictures you'd prefer ·explain why





You will speak for not more than 2 minutes (12–15 sentences). You have to talk continuously.

•give a brief description of the photos (action, location)

- ·say what the pictures have in common
- ·say in what way the pictures are different
- ·say which of the kinds of food presented in the pictures you'd prefer ·explain why





Study the two photographs. In 1.5 minutes be ready to compare and contrast the

photographs:


•give a brief description of the photos (action, location)

·say what the pictures have in common

·say in what way the pictures are different

·say which of the ways of **spending mornings** presented in the pictures you'd prefer

·explain why



You will speak for not more than 2 minutes (12–15 sentences). You have to talk continuously.

· give a brief description of the photos (action, location) ·say what the pictures have in common ·say in what way the pictures are different ·say which of the ways of spending mornings presented in the pictures you'd prefer ·explain why



Study the two photographs. In 1.5 minutes be ready to compare and contrast the photographs:

•give a brief description of the photos (action, location)


·say what the pictures have in common

·say in what way the pictures are different

·say which of **the seasons** presented in the pictures you'd prefer

·explain why






You will speak for not more than 2 minutes (12–15 sentences). You have to talk continuously.

- •give a brief description of the photos (action, location)
- ·say what the pictures have in common
- ·say in what way the pictures are different
- ·say which of **the seasons** presented in the pictures you'd prefer
- ·explain why





IT'S THE END OF DAY 1