
How to write a letter



You want to find a pen pal.

A reply letter to a pen pal.



Steps of writing any tetter

YOUR ADDRESS DATE

GREETING

BODY

SIGNATURE

ADDRESS

55 Pushkin Street, Apt.76, Kokino, Russia





5th March, 2009



You want to find a pen friend



So you write to the unknown person


GREETING



Paragraph 1

Say hello
Information about
yourself (age, height,
hair and hobbies, etc)








Paragraph 2

Give information about your family (parents, brothers an sisters, pets and your flat, etc.)








Paragraph 3

Give information about your college (name of college, your favourite sports, best subject, your ambition, etc.)





Paragraph 4

Close your letter with ending sentences:

Please, write me soon.

I hope to hear from you soon.



SIGNATURE



Best wishes,Write your name clearly:

Your friend, Sasha.



HOW TO ADDRESS AN ENVELOPE

Return address:

- Alexander Krylov
- 55 Pushkin Street,
- Apt. 76
- Kokino, Bryansk Region,
- Russia 243365

Address of the person you are writing to

- Laura Brown
- 40 Cambridge Street,
- Apt. 25
- Fairfield, North Carolina 12397
- USA

A Reply Letter to a Pen Pal

- You have received a letter from your pan pal.
- You know each other for some time, you know about his family, school, hobbies, pets and so on.
- He wrote you about some facts in his life and asked some questions about yours.
- So you are to write a reply letter.

Example

...My best friend had a birthday last weekend. We went on a picnic. There were lots of people and it was great. And when is your birthday? How do you usually celebrate it? What present would you like to get for your next birthday?

• • • • •

